



Future Proof Your Career: What Every Executive Needs to Know about Adaptive Intelligence

ODTUG Kscope 18
Tim Vlamis
June 11, 2018
@VlamisSoftware




Vlamis Software Solutions

- Vlamis Software founded in 1992 in Kansas City, Missouri
- Developed 200+ Oracle BI and analytics systems
- Specializes in Oracle-based:
 - Enterprise Business Intelligence & Analytics
 - Analytic Warehousing
 - Data Mining and Predictive Analytics
 - Data Visualization
- Multiple Oracle ACEs, consultants average 15+ years
- <u>www.vlamis.com</u> (blog, papers, newsletters, services)
- Co-authors of book "Data Visualization for OBI 11g"
- Co-author of book "Oracle Essbase & Oracle OLAP"
- Oracle University Partner
- Oracle Gold Partner



















Vice President & Analytics Strategist

- 30+ years in business modeling and valuation, forecasting, and scenario analyses
- Oracle ACE
- Instructor for Oracle University's Predictive Analytics, Data Mining Techniques, and Oracle R Enterprise Essentials Courses
- Professional Certified Marketer (PCM) from AMA
- MBA Kellogg School of Management (Northwestern University)
- BA Economics Yale University





Vlamis Presentations

Presenter	Location	Time	Title
Tim Vlamis	Northern Hemisphere A1 Fifth Level	Monday 1:15pm	Future Proof Your Career: What Every Executive Needs to Know About Adaptive Intelligence
Arthur Dayton	Northern Hemisphere A1 Fifth Level	Monday 2:30pm	Advanced Visualizations for Data Discovery and Exploration in Oracle DV
Tim Vlamis	Northern Hemisphere A2 Fifth Level	Tuesday 9:00am	Three Steps Ahead: Making and Visualizing Predictions and Forecasts
Tim Vlamis Mike Durran	Northern Hemisphere A3 Fifth Level	Wednesday 10:15am	The Many Ways to Get Your Data into Oracle Analytics Cloud
Arthur Dayton	Asia 4, Lobby/ Third Level	Wednesday 2:15pm	Do the Mashup: How to Get BI Self-Service Data Connections Right





Presentation Agenda


- A little language and background
- Machine Learning Systems
- Basics of Bayesian Thinking
- Sources for learning more
- **-YOUR QUESTIONS AT ALL TIMES!**





Moneyball

One absolutely cannot tell, by watching, the difference between a .300 hitter and a .275 hitter. The difference is one hit every two weeks."









Many Words, Closely Related

Predictive Analytics

Regression Data Mining

SQL Analytics **Anomaly Detection**

> Adaptive Intelligence Python

Data Science

Diagnostic Analytics

Classification A

SQL R Clustering

Prescriptive Analytics

Advanced Analytics

Algorithm Descriptive Analytics

Artificial Intelligence

Machine Learning





Many Words, Closely Related

- Mathematics, statistics, operations research
- Data Mining → like statistics and algorithmic processing
- Predictive Analytics → like data mining and machine learning
- Machine Learning → like data mining with auto-updated predictions
- Adaptive Intelligence → like machine learning with broader inputs





What is Machine Learning?

- Automatically sifts through data to find hidden patterns, discover new insights, and make predictions
- Predictions are updated with new information from the system
- Machine Learning algorithms can provide valuable results:
 - Predict customer behavior (Classification)
 - Predict or estimate a value (Regression)
 - Segment a population (Clustering)
 - Identify factors more associated with a business problem (Attribute Importance)
 - Find profiles of targeted people or items (Decision Trees)
 - Determine co-occurrences and "market baskets" within an event set (Associations)
 - Find fraudulent or "rare events" (Anomaly Detection)





Four Realms of Analytics

Probability Based

Diagnostic Analytics

Predictive Analytics

Rules Based

Descriptive Analytics

Prescriptive Analytics


Past Future





Probabilities, not Outcomes

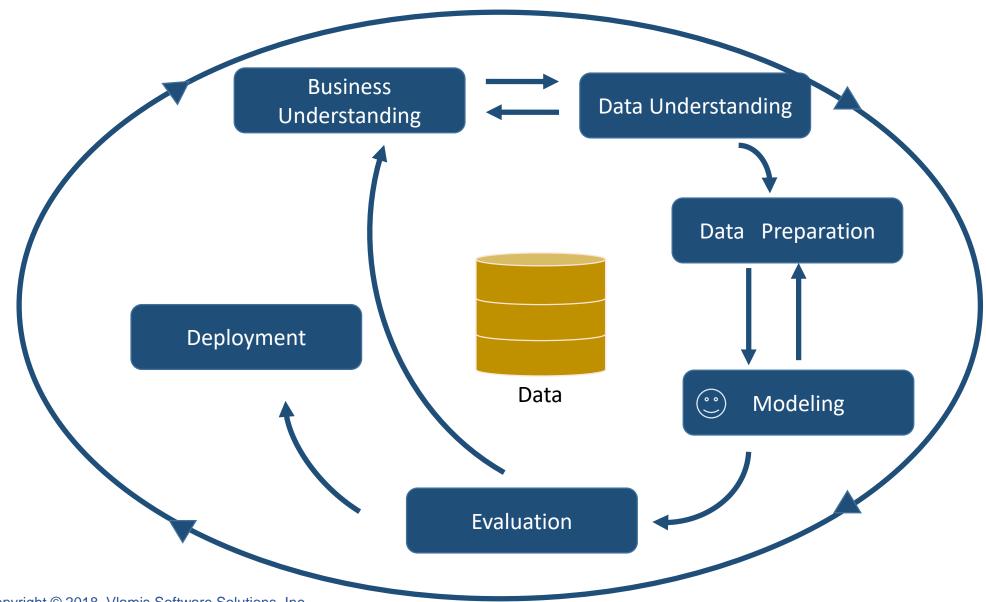
 The likelihood of an event defines what is a good bet, not







CRISP-DM Phases





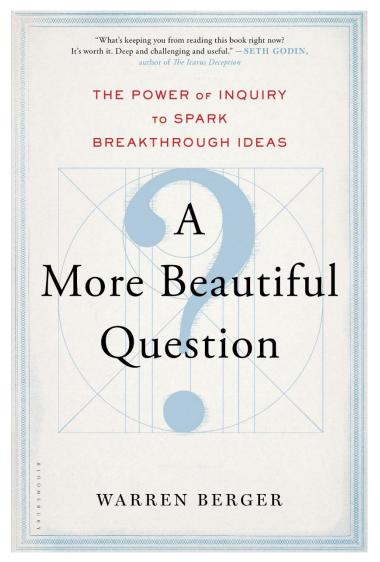


Good Questions/Hypotheses are Needed

What behaviors in the past year are most significant in terms of segmenting our customers?

What's the Life Time Value of each customer? What's a potential new customer worth?

Which products are purchased together most often? Which products are purchased with our most profitable products?







Listen to Data

- Relative importance
- Natural relationships
- Similarities/differences
- Predictions







4 Keys to Ensure Al Credibility & Adoption

- Ensure the right data is being applied to the right business problem.
- Make sure data is of the best quality, and is double-checked.
- Test diligently.
- Gradually introduce features helpful to end-users.

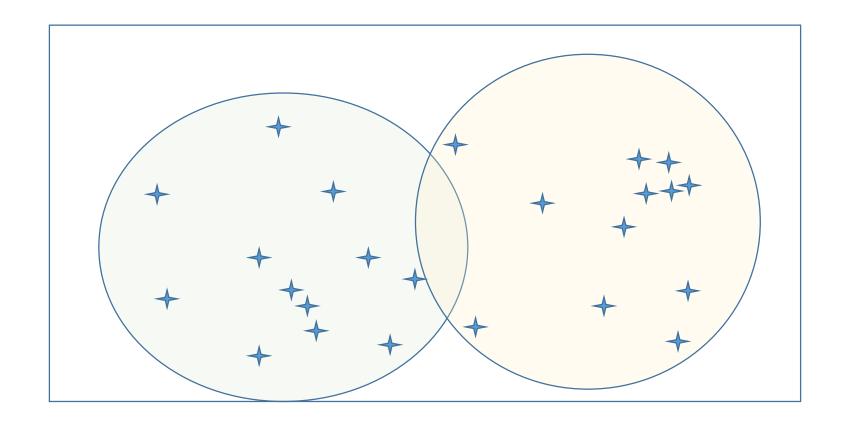
 Source Forbes Magazine's Joe McKendrick interview with Oracle's Jack Berkowitz https://www.forbes.com/sites/joemckendrick/2018/04/11/4-ways-to-ensure-ai-credibility-and-ensure-adoption/#6037e74e1695





What is Clustering?

 Dividing a large set into smaller groups of similar and dissimilar members

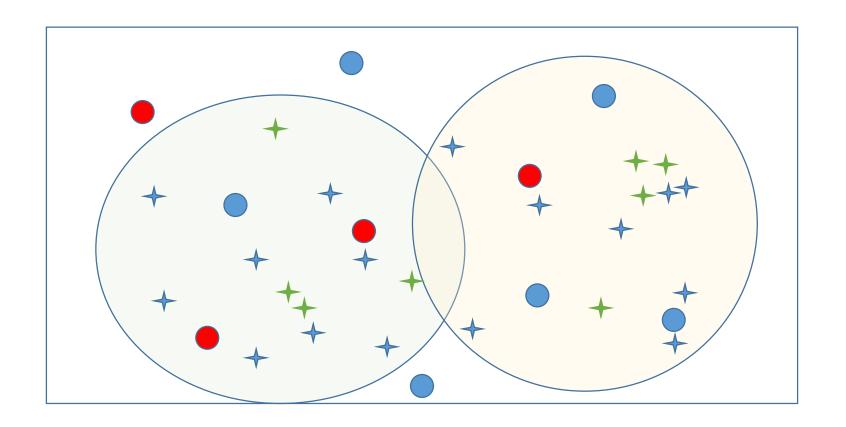






More Dimensions Makes Clustering Harder

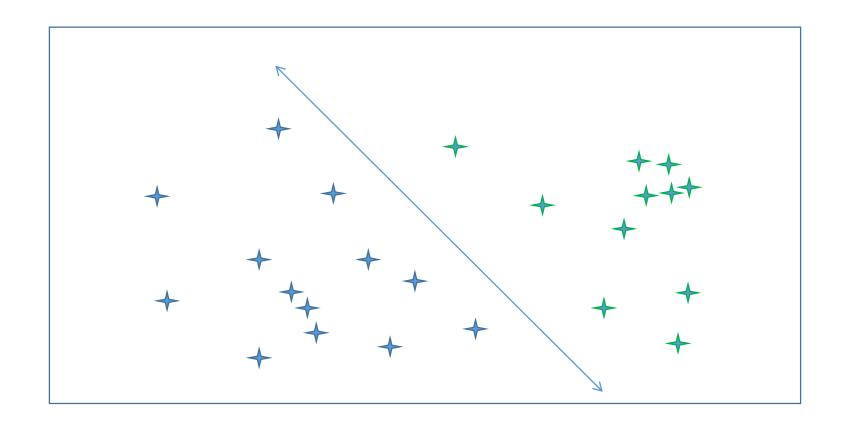
It's hard to visualize clusters with high dimensionality







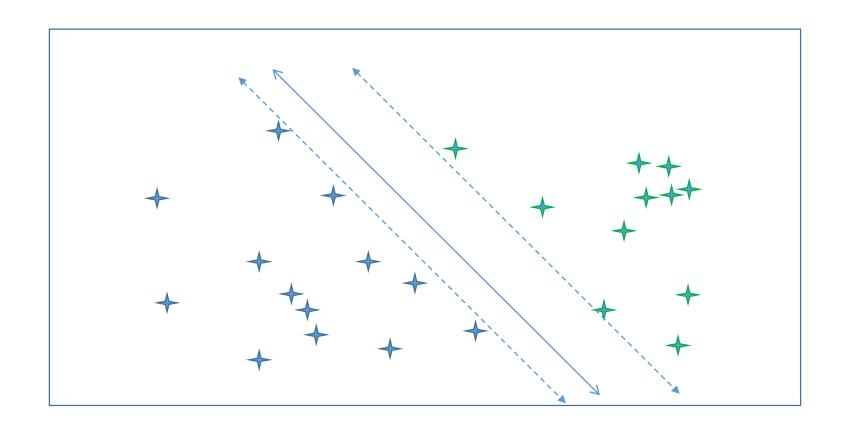
Regression works well for linearly separable groups







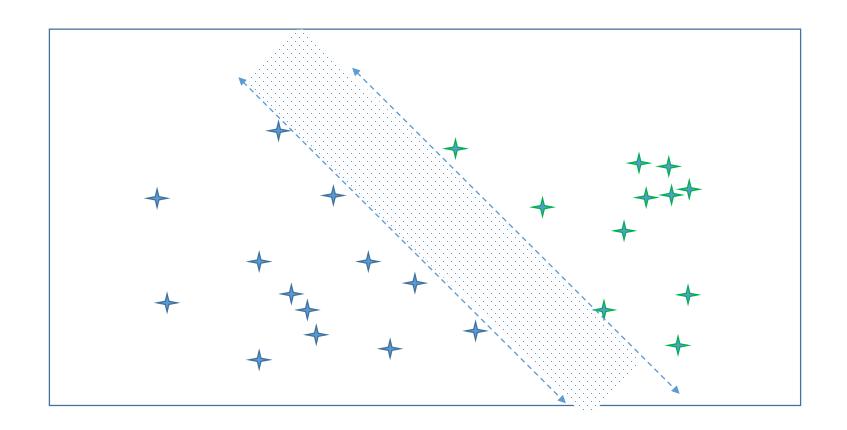
Support Vector Machine works through identifying separable space







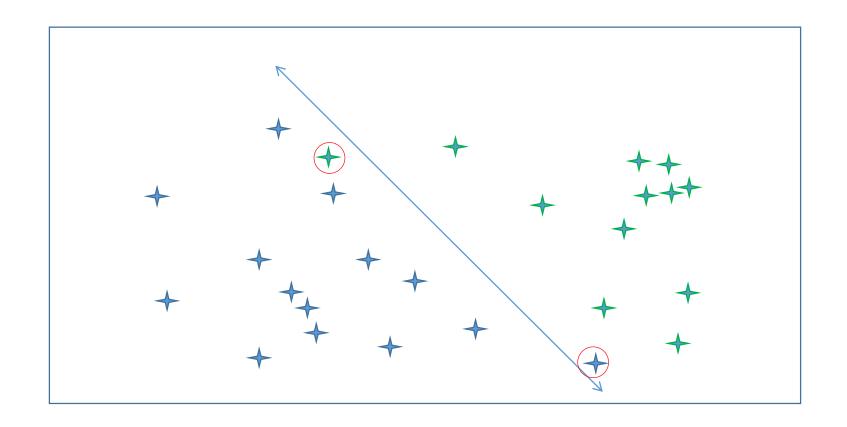
Support Vector Machine works through identifying separable space








Newly added members near the boundary may lead to errors







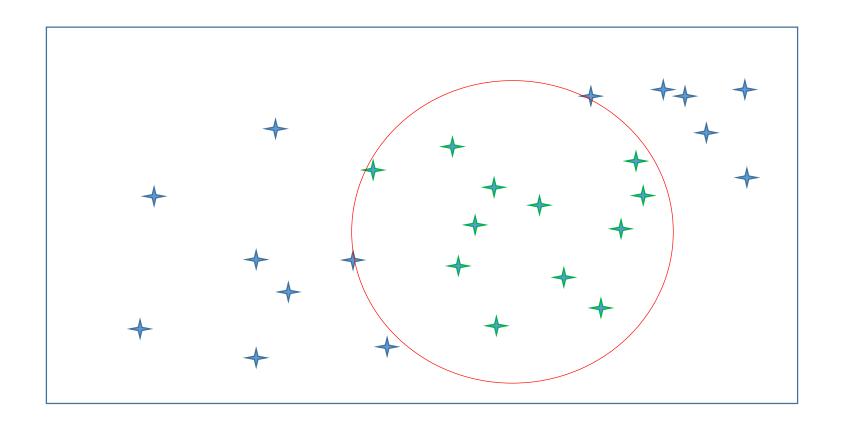
Other patterns do not lend themselves to linear separation







Kernel functions in SVMs enable non-linear separations

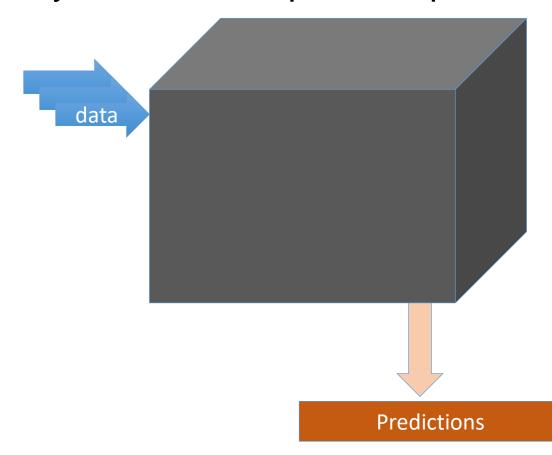






Neural Nets are Black Boxes

- Can be very accurate compared with other methods
- Very difficult to explain outputs









Overview of Oracle ML & Advanced Analytics

- Oracle Applications (HCM, EPM, Retail, etc.)
 - Support or enable business functions or operations (Software as a Service)
 - Feature "Adaptive Intelligence" or software that has a built-in feedback for learning
 - Can include prebuilt reports and screens
- Oracle Analytics (OAC, DVCS, OBIEE, Essbase)
 - Provide a capability to develop analytics (Platform as a Service)
 - Feature machine learning and advanced analytics capabilities for citizen data scientists and professional business analysts
 - Provides the toolsets and frameworks

Other Oracle

- Advanced Analytics option to Oracle DB -- Oracle Data Mining, Oracle R Enterprise
- Autonomous Data Warehouse Cloud Service Oracle Machine Learning
- Oracle R Advanced Analytics for Hadoop (ORAAH)
- Oracle Stream Analytics, Property Graph algorithms, and much more Copyright © 2018, Vlamis Software Solutions, Inc.





Major Use Cases and Algorithms


- Predict Lifetime Value of Customers
 - Use regression to project current gross profit contributions into the future
 - Use clustering to group products and customers
 - Use classification to predict likelihood of defection/churn
 - Use decision trees to assign marketing program incentives
- Optimize production processes
 - Use classification to set acceptable run standards
 - Use regression to predict costs of bad quality
 - Use association rules to determine optimal warehouse layout

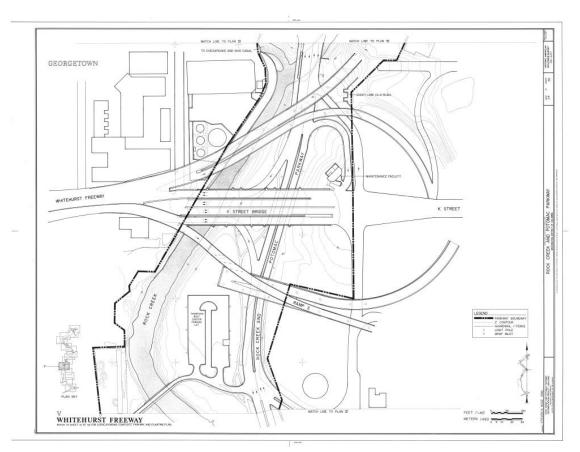




Easy and Hard

 Adaptive intelligence is accessible, but requires planning and knowhow









Clean Data is Essential







Dirty Data is a Pollutant







Bounded vs. Unbounded Domains

- Bounded "games" like poker, baseball, elections, website A/B testing, etc.
 - Defined rules, time, and results
 - Can use "classic" statistics for prediction
 - Scale space is predetermined
 - Neural nets are excellent for classification exercises in bounded domains
- Unbounded games like the stock market, economic growth, forests, profitability, etc.
 - Significant challenges exist using "classic" statistics
 - Assumptions are both necessary and more important than anything else
 - Scale space is undetermined
 - Al does not do well with unbounded predictions



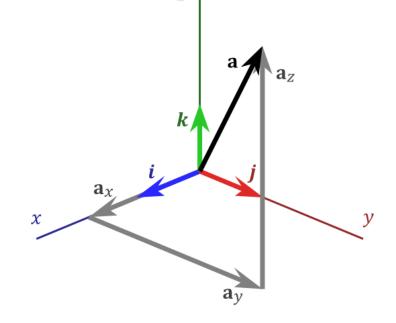


Linear Algebra is the new Calculus

• If calculus is the study of motion, change, and forces, linear algebra is the study of the relationships between members of a set as defined by equations.

Linear Algebra deals with vectors, matrices, transforms, and

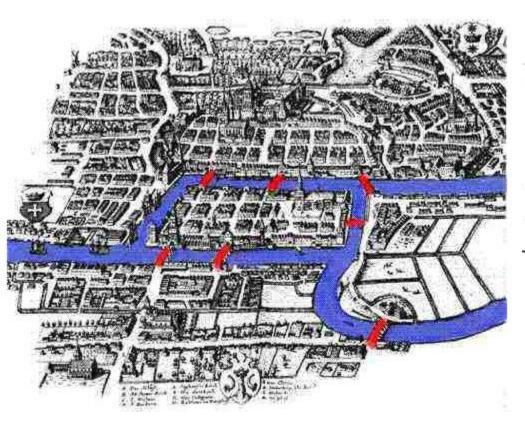
graphs.

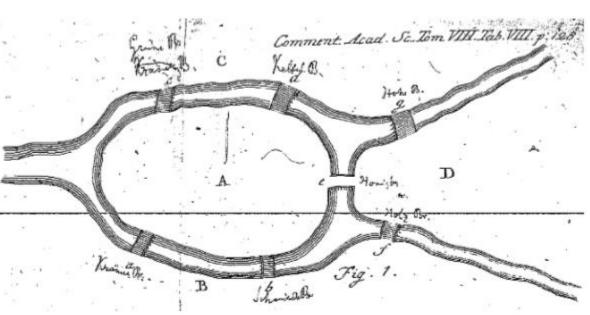







Bridges of Konigsberg: Euler invents Graph Theory











Frameworks for Thinking about AI & ML

- Stakeholder analysis
- Negotiations/shared interests
- Fiduciary responsibility
- Risk management
- Security
- Data governance and Master Data Management
- Distributive Justice, Ethics, and Moral Philosophy
- Legal framework (HIPAA, FCRA, EU GDPR, etc.)
- Data Mining Frameworks (KDD, CRISP-DM, etc.)
- Complex Adaptive Systems, Systems Dynamics





European GDPR

(European General Data Protection Regulation)

- Pseudonymization and tokenization
- Consent is required
- Data Protection Officer
- Rights to data erasure
- Rights to data portability
- Rights to data access
- Data protection by design and default





European GDPR

(European General Data Protection Regulation)

- Lawful basis for processing
 - the data subject has given consent to the processing of his or her personal data for one or more specific purposes.
 - processing is necessary for the performance of a contract to which the data subject is party or in order to take steps at the request of the data subject prior to entering into a contract.
 - processing is necessary for compliance with a legal obligation to which the controller is subject.
 - processing is necessary in order to protect the vital interests of the data subject or of another natural person.
 - processing is necessary for the performance of a task carried out in the public interest or in the exercise of official authority vested in the controller.
 - processing is necessary for the purposes of the legitimate interests pursued by the controller or by a third party, except where such interests are overridden by the interests or fundamental rights and freedoms of the data subject which require protection of personal data, in particular where the data subject is a child.





Bayes Theorem can simply stated

$$P(A \mid B) = \frac{P(B \mid A) P(A)}{P(B)}$$

- Conditional Probabilities are continuously updated with new results.
- Prior probabilities are updated as posterior probabilities.





Data Equity and Enterprise Valuation

- The value of data lies in its possession and use.
- The most important data for organizations is their operational data.
- Be *very* careful sharing data with outside organizations.





Data Value and Data Equity Varies with

- Importance (centrality x connectedness x influence)
- Uniqueness
- Consistency
- Completeness
- Cleanliness
- Freshness
- Refined state
 - Structure
 - Calculated measures
 - Engineered features
 - Aggregations





Analytics Vendors Value Your Data, Do You?

- Assess the value you are losing through sharing your data
- Assess advantages of growing your analytics capability internally
- Raw data must be processed to provide higher value
- Are all algorithms and engineered features shared with you?
- Are your analytics vendors working with competitors?
- Sharing data means sharing enterprise value





Summary

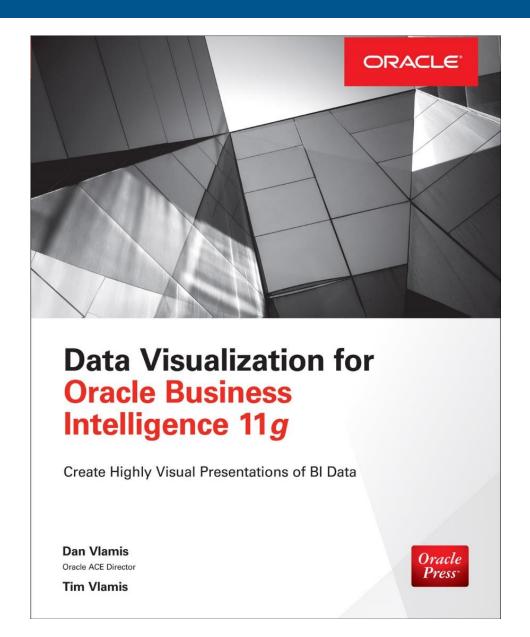
- You already encounter and work with Machine Learning every day.
- Learning a little language will help (you already know the concepts)
- Find people who know your business, like data, and can explain math
- Good questions are more important than good answers
- Start





Drawing for Free Book

Add business card to basket or fill out card







Resources

- Oracle's Rich Clayton writing about Adaptive Intelligence in CIOReview
- Is Murder by Machine Learning the New Death by PowerPoint? HBR
- Trust the Algorithm or Your Gut? HBR
- Oracle Advanced Analytics on OTN (Oracle Data Mining, Oracle R Enterprise, Oracle Machine Learning)
- Oracle Data Mining Blog
- Oracle R Enterprise Blog
- Oracle Analytics Cloud Machine Learning Blog
- https://www.kdnuggets.com/
- https://cran.r-project.org/
- https://www.python.org/



